

HANGERS







SYMBOLS AND FINISHES LEGEND

SYMBOLS



= SHELF SAFELY LOCKED DURING TRANSPORTATION AND AT HOME.



= ANTI-TURNOVER LOCKING SYSTEM



= NORMS / PATENTS



= PHILLIPS / POZIDRIV



= WITH BUFFER



= PART NO.



= BLADE SLOT

= COMBI SLOT



= WITH MAGNET



= PCS. PER PACKAGE



= HEXAGONAL SOCKET



= NEWTON



= CAPACITY LOADING



= HEXALOBULAR SOCKET



= FRICTION



= WOOD / GLASS **THICKNESS**



= COUNTERSUNK HEAD



= AUTOMATIC



= HOLE DIAMETER



= PAN HEAD



= DROP DOWN



= DIAMETER



= FLANGE HEAD



= FLAT HEAD



= STANDARD HINGE



= HEIGHT

= LENGTH



= TRILOBULAR SCREW



= KIMANA HINGE



= RIGHT VERSION



= SELF-TAPPING SCREW



= FLAP HINGE



= LEFT VERSION



= EURO THREAD



= WITH SPRING



= SETTING CODE



= METRIC THREAD



= WITHOUT SPRING



= PCS. PER PAD



= PRE-INSERTED SCREW



= REVERSED SPRING



= CUT ON REQUEST



= PRE-INSERTED SCREW AND SPREADING BUSH



= WITH FLANGE



= SELF ADHESIVE

NOTE: Printing errors and omissions may exist despite our best efforts to ensure accurancy. We reserve the right to alter specifications without notice.

MATERIALS



ST = Steel

HSS = High Speed Steel BR = Brass

ABS = Acrylonitrile Butadiene Styrene

ZAnk = Nickel-plated Zinc Alloy

STzk = Zinc-plated Steel

 $\left(AL \right) = Aluminium$

(WD) = Wood

EVA) = Ethylene Vinyl Acetate



+ EP = other engineering plastic available on request

SR = SOFT RUBBER

+ (SR) = other soft rubber available on request

(EPn) = Natural Engineering Plastic

EPc = Clear Engineering Plastic

SRn = Natural Soft Rubber

(EPw) = White Engineering Plastic

EPg = Grey Engineering Plastic

SRw = White Soft Rubber



SRb = Black Soft Rubber



FINISHES



= OTHER FINISHES AVAILABLE ON REQUEST

PART NO.	FINISHES	PART NO.	FINISHES	PART NO.	FINISHES
00	Insignificant finish	IF	Middle Grey	UT	T-Met 9007
AA	Natural	IJ	Light Grey	UZ	T-Met
AB	White	IL	Grey 20	WA	Bronzed
AE	White 9010	IN	Grey met. 26	WI	Burnished
EA	Black	JB	Bright Aluminium	XD	Satin-finished Steel
EC	Matt Black	JC	Aluminium - Chrome	YA	Nickel-plated
EE	Anthracite	JD	Matt Aluminium	YB	Bright Nickel-plated
EW	Grey 9007	JE	Satin-finished Aluminium	YC	Matt Nickel-plated
FU	Gunmetal	JF	Aluminium - Brass	YD	Satin-finished Nickel-plated
FV	Gunmetal V52	JG	Aluminium 5	YQ	Black Nickel
GR	Raw	JL	Aluminium PE 11	Z 9	Black Zinc
НА	Brass-Plated	JM	Aluminium RAL 9006	ZA	Zinc alloy
НН	Tropicalized	KA	Chrome	ZN	Zinc-plated
HL	Raw Brass	КВ	Bright Chrome	ZQ	Bright Gold
нх	Graphite	кс	Matt Chrome	ZY	Titanum
IA	Grey	NN	Metallic Beige	ZZ	Clear
IB	Metallic Grey	RO	Red		



LIBRA H1 - H2 - H3 - H4 LIVING SETTINGS













LIBRA H3

LIBRA is the innovative family of CABINET HANGERS and WALL PLATES especially conceived to satisfy all the customer's needs. The LIBRA hangers are to be installed behind the rear panel with the only small cover caps left visible inside the cabinet.

LIBRA is a very resistant and reliable solution as the zinc-coated steel body is sensibly thicker, and therefore stronger.

All the models within the LIBRA family feature an innovative ANTI-TURNOVER device which is covered by patent.

LIBRA H3 is the left/right cabinet hanger with three semicircular pins and an optional pre-inserted screw for the top. It requires three Ø10mm drillings with 12mm depth on the sides

Also featured in the LIBRA family are 5 types of wall plates and 1 types of wall bar made of very thick zinc-coated steel and hardened by punched impressions.

Wall bars and wall plates feature oval holes which facilitate the correct positioning and give the possibility to carry out the horizontal adjustment.

Placement of the holes for wall-fixation has been optimised

to reduce the stress on the plates and on the plugs.

LIBRA cabinet hangers allow to adjust the cabinet vertically and horizontally. The 2 movements are 100% INDEPENDENT of each other and therefore make the adjustments much easier and more efficient.

The adjustment and the locking of the ANTI-TURNOVER bolt can be carried out from the inside of the cabinet by using a standard PZ2 screwdriver.

The capacity loading of LIBRA H3 is 70 Kilos per piece in accordance with the regulation DIN 68840.



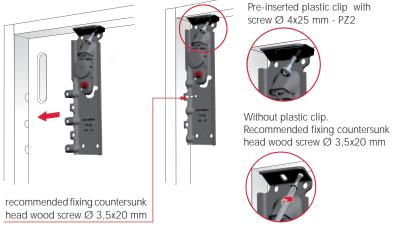




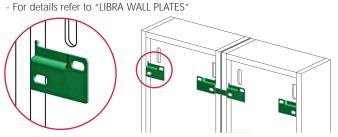




INSTALLATION UNDER THE CABINET TOP

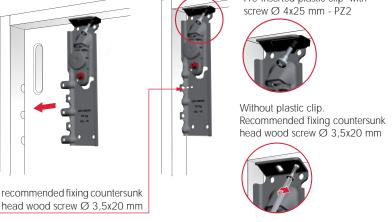



INSTALLATION ON THE WALL



It is the responsibility of the customer:

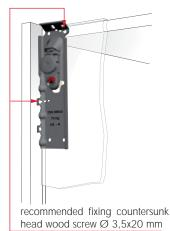
- to ensure that the wall is of a suitable quality to hold the unit fixing in place.
- to use the proper hardware fittings according to the construction of the wall.







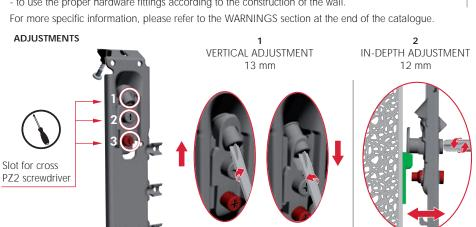
ALTERNATIVE INSTALLATION

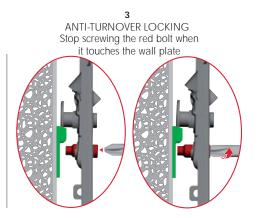


COVER CAP INSERTING

- For details refer to "LIBRA COVER CAPS"







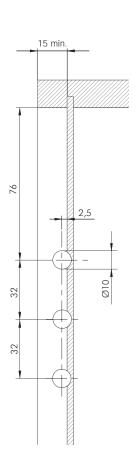


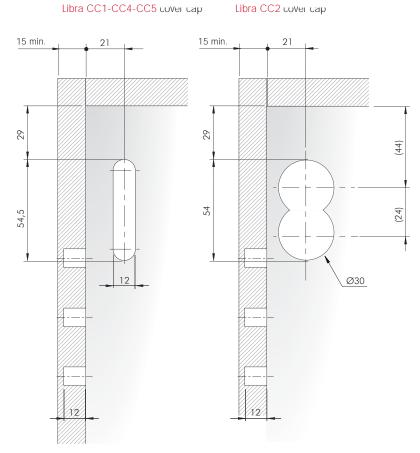
DRILLING PLAN FOR LIBRA H3 FIXED UNDER THE CABINET TOP

SIDE PANEL AND SERVICE GAP


BACK PANEL

Libra CC1-CC4-CC5 cover cap

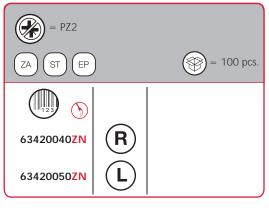














LIBRA H3

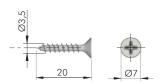




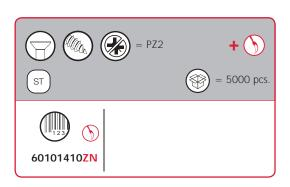


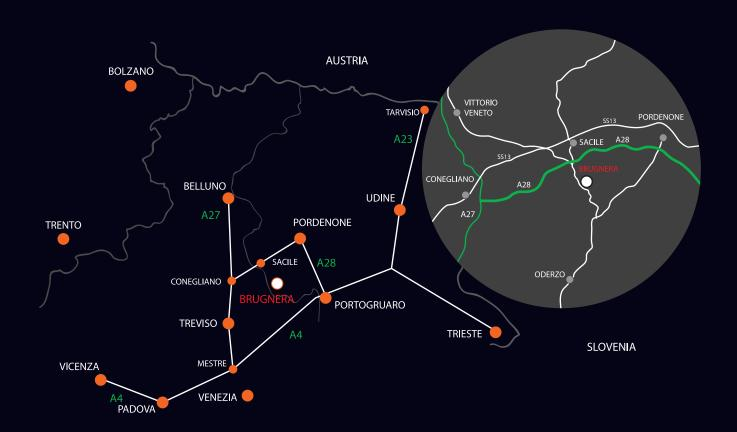


LIBRA H3 FIXING ACCESSORY











www.italianaferramenta.com